

CIT Updates

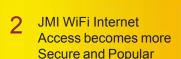
Quarterly Online Newsletter of the FTK-Centre for Information Technology

Issue#

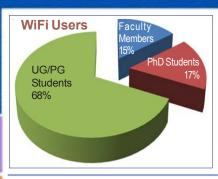
7

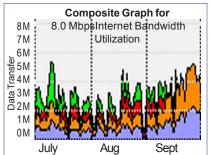
July-September 2009





- 2 Extension Lecture
- 3 Network Expansion Academic Activities
- 4 Web Services
- 5 MIS Services
- 5 Internet Bandwidth Utilization
- 6 Comments/ Feedback





Editorial



I am happy to present before you the seventh issue of the "CIT Updates". The WiFi usage is picking up in the University and measures have been taken to make it more secure. There has been significant network expansion during the third quarter of this year, adding 344 new nodes to the existing network.

A lecture by Prof. Noshir Contractor of North Wastern University and Kellogg School of Management, USA was organized in collaboration with the Centre for Media, Culture and Governance, on Social Network Analysis: Concept & Approaches.

In this issue information about important services of the different sections of the CIT have been included. In particular, the ongoing progress in Web Services and the Mangament Information System (MIS) are highlighted.

Details about MIS-based admissions statistics during the session 2009-2010 are presented.

The Academic Activities of the CIT Staff during the third quarter are also given in this newsletter.

Views and feedback of the readers are welcome.

Zahid H. Khan

FTK-Centre for Information Technology

Jamia Millia Islamia (A Central University) New Delhi-110025 (India)



JMI WiFi Internet Access becomes more Secure and Popular

The FTK-Centre For Information Technology has been offering authenticated WiFi facility in the University since 10th October 2008. Initially, the WiFi facility was offered through a separate "squid" server configured to authenticate users before providing Internet access through one of the Internet lines. The setup was workable however, it had some drawbacks.

First, the gateway level security was not getting enforced, as a result the users were prone to malware attacks from Internet. Second, for availing this facility the users were required to explicitly change the normal browser's proxy settings used in the University. Further, the Internet access policies which were enforced on the University's Internet Gateway could not be implemented.

OnOctober 10, 2008, the FTK-Centre For Information Technology configured the WiFi facility on the University's UTM Internet Device. As a result, the earlier splitted Internet delivery to users has now been unified and all major associated drawbacks of the earlier setup have been nullified.

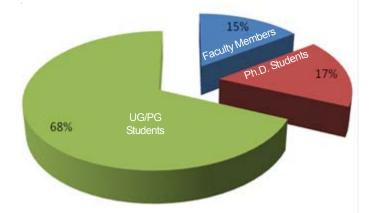
The new setup is relatively more secure and well justified in view of the rapidly growing WiFi user base. It is interesting to note that within last one-year period the wireless nodes (300+) in the University have crossed 10% of the total wired nodes (3000 approx.) and is still growing at a rapid pace. The registered WiFi users include faculty members, research scholars, students and hostel residents.

The use of Wi-Fi Internet Access in the University is increasing day by day. Below is the graph which display the usage of Wi-Fi among Faculty members, research scholars and students in the university.



WiFi Users

| WiFi Internet Users | No. of Users |
|---------------------|--------------|
| Faculty Members | 56 |
| ■ PhD Scholars | 62 |
| ■ UG/PG Students | 255 |
| Total | 373 |



Registration proforma for WiFi account may be downloaded from the following Intranet URL:

http://egov.jmi/eGov/downloads/ Proforma%20for%20Wi-Fi%20account.pdf

Extension Lecture

A lecture on **Social Network Analysis: Concept & Approaches** was delivered by Prof. Noshir Contractor, North western University and Kellogg School of Management, USA. It was organised in collaboration with the Centre for Culture, Media and Governance.



Network Expansion

During the third quarter of the year, 344 nodes were added to existing network in various buildings of the University, this making the total number of available network nodes more than 3000. This was done through additional 10 Switches and 2 hubs.

| S.No. | Name of the Building/Department(s) | Additional Switches Installed | No of Nodes |
|-------|---|-------------------------------------|----------------|
| 1 | Serwer Manzil, MCRC | 3 | 72 |
| 2 | Department of Mathematics and Commerce | 2 | 48 |
| 3 | MCRC, 3 rd Floor Labs/Office | 2 | 34 |
| 4 | Noam Chomsky Complex | 1 | 24 |
| 5 | Department of Economics | 1 | 20 |
| 6 | Dr. K. R. Narayanan Centre for Dalit and Minorities Studies | 1 | 16 |
| 7 | Management, Law and Centre for West Asian Studies | 1 (Hub) | 6 |
| 8 | Department of Persian | 1 (Hub) | 6 |
| 9 | Academic Staff College (New Location) | 1 | 32 |
| | Total Addition | 10 (Switch) 02 (Hub) | 258 |

Cabling work was carried out to provide network points at the following locations through existing switches:

| S.No. | Name of the Building/Department | No. of Nodes |
|-------|---|--------------|
| 1 | Lab in Centre for Management Studies | 22 |
| 2 | Centre for Physiotherapy | 12 |
| 3 | Department of Bio-Science | 10 |
| 4 | Department of English | 9 |
| 5 | Department of Applied Art and Department of Sculpture | 8 |
| 6 | Indo-Arab Culture centre | 8 |
| 7 | M.F. Hussain Art Gallery | 6 |
| 8 | Old SRK Building | 5 |
| 9 | Department of Electrical Engineering | 4 |
| 10 | Jamia Senior Secondary School | 2 |
| | Total additional network nodes | 86 |

Academic Activities of the CIT Staff

Lecture Delivered

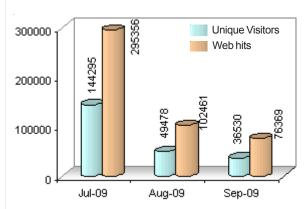
| Potential Potent | | | | |
|--|---|--|--|--|
| Date | Topic of Lecture | Programme | | |
| Dr. S. Kazim Naqvi | Dr. S. Kazim Naqvi | | | |
| July 30, 2009 | Information Systems to e-Governance in Universities | Academic Staff College, University of Hyderabad | | |
| July 30, 2009 | Model for eGovernance in Education and Sustainability Challenges | Academic Staff College, University of Hyderabad | | |
| M. Wasiful Hasan A | M. Wasiful Hasan Ansari | | | |
| August 12, 09 | Using MS-Excel for Data Management | 89th Orientation Programme for University and College Teachers organized by Academic Staff College, Jamia Millia Islamia | | |
| Membership/Participation in Meetings | | | | |
| Dr. S. Kazim Naqvi | | | | |
| September 4, 2009 | Appointed as member of the Technical Committee for Company Wide Networking at Patna University. | | | |
| September 5, 2009 | Invited by Patna University to attend the meeting of IT Core Group. | | | |



Web Services

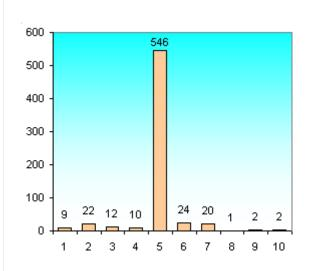
Website Visits

In the third quarter of 2009, there were 2,30,303 unique visitors to the Jamia website and the total number of web hits was 4,74,186.



During the same period, a number of features were uploaded on the website, whose details are given in the following:

| No. | Features uploaded | No. of Documents |
|-----|------------------------------|------------------|
| 1 | Notices and Office Orders | 19 |
| 2 | Tender Notices | 22 |
| 3 | Events and Conferences | 12 |
| 4 | Outreach programmes | 10 |
| 5 | Admission-related Documents | 546 |
| 6 | CVs of Faculty Members | 24 |
| 7 | Job Vacancies in Jamia | 20 |
| 8 | Examination-related Document | 1 |
| 9 | Notification of Ordinances | 2 |
| 11 | Minutes of A.C. Meetings | 2 |

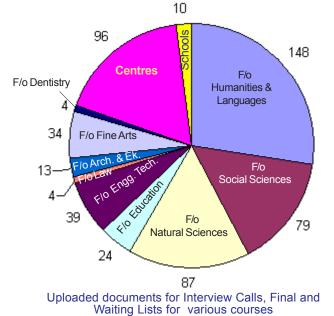


Various features uploaded on the Jamia website during Q3/2009.

Admission-related documents

Covering Entrance Test Syllabi of MBA (Evening) and Diploma Engineering (Evening) courses, Prospectus and Application Forms of Centres for Distance and open Learning and Application Form for Jamia Girls Sr. Sec. School (Urdu Medium). Apart from this the details of uploading of Admission Results during Admission Process (till September 2009) of the various faculties/Centres in terms of List of Candidates called for Interview, Final Results and List of Candidates selected from Wait Lists are given below:

| | Admission | Final | | Total |
|---------------------------|--------------------|--------------------|---------------|-----------------|
| Faculty/Centre/ School | Interview Lists | Admission Lists | Wait Lists | no. of Lists |
| F/o Hum. & Lang. | 29 | 42 | 77 | 148 |
| F/o Social Sciences | 25 | 25 | 29 | 79 |
| F/o Natural Sciences | 23 | 24 | 40 | 87 |
| F/o Education | 11 | 11 | 2 | 24 |
| F/o Engg . & Tech. | 6 | 6 | 27 | 39 |
| F/o Law | 2 | 2 | - | 4 |
| F/o Arch. & Ekistics | 2 | 2 | 9 | 13 |
| F/o Fine Arts | 15 | 16 | 3 | 34 |
| F/o Dentistry | 1 | 1 | 2 | 4 |
| MCRC | 6 | 6 | 2 | 14 |
| CJNS | 1 | 1 | 1 | 3 |
| CWAS | 1 | 1 | 5 | 7 |
| CCMG | 1 | 1 | 5 | 7 |
| ATWS | 4 | 4 | 1 | 9 |
| CSCRS | - | 1 | - | 1 |
| CMS | 1 | 1 | 4 | 6 |
| CPRS | 1 | 1 | 6 | 8 |
| CELAS | 14 | 14 | 2 | 30 |
| CDMS | 2 | 2 | - | 4 |
| CPCR | 1 | 1 | 2 | 4 |
| CIRBSc | - | 1 | - | 1 |
| IACC | 1 | 1 | - | 2 |
| Schools | - | 8 | 2 | 10 |
| Total | 147 | 172 | 221 | 538 |





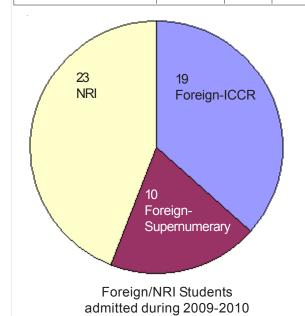
MIS Services

Admissions 2009-2010 at a Glance

Till Sptember 30, 2009, there have been 5,751 new admissions in the University sector, whereas in the School sector there were 1,248 admissions. Thus the total number of fresh admissions in the University during 2009-2010 has been 6,999. The total number of students enrolled in the entire University upto September 30, 2009 has been 17,936, out of which there were 13,363 students in the University sector and 4,573 in the School Sector. This does not include the Ph.D. students who are admitted througout the year and whose current strength is 1,057.

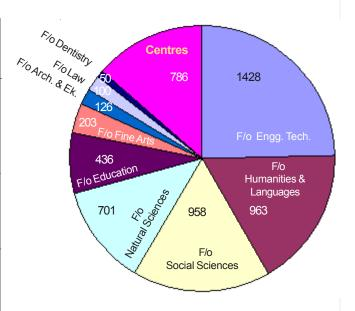
29 foreign students were admitted in the University, out of which 19 were ICCR-sponsored and 10 of Foreign Supernumerary category.

| New Admissions during 2009-2010 | | | |
|--|----------------------|------------------|--------|
| | University Sector | School Sector | Total |
| All Categories (Gen/ JMI/SC-ST/PH/ Foreign etc.) | 5,751 | 1,248 | 6,999 |
| Foreign/NRI Students admitted during 2009-2010 | | | |
| Foreign-ICCR | 19 | _ | 19 |
| Foreign-Supernumerary | 10 | - | 10 |
| NRI | 23 | 4 | 27 |
| Total number of students enrolled during 2009-2010 | | | |
| Regular Courses | 10,580 | 2,231 | 12,811 |
| Self-financed Courses | 2,783 | 2,342 | 5,125 |
| Total | 13,363 | 4,573 | 17,936 |

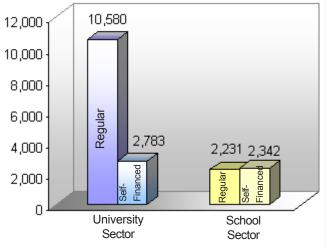


Faculty-wise New Admissions in the University Sector 2009-2010

| S.No. | Faculties/Centres | No. of Students |
|------------|-------------------------|-----------------|
| 1 | F/o Engineering & Tech. | 1,428 |
| 2 | F/o Humanities & Lang. | 963 |
| □3 | F/o Social Sciences | 958 |
| □4 | F/o Natural Sciences | 701 |
| ■ 5 | F/o Education | 436 |
| = 6 | F/o Fine Arts | 203 |
| = 7 | F/o Architecture | 126 |
| □ 8 | F/o Law | 100 |
| ■9 | F/o Dentistry | 50 |
| 1 0 | Centres | 786 |
| | Total | 5,751 |



Total Enrollments in the University and School Sectors as on 30th September 2009

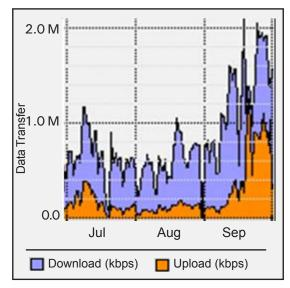


Total number of students enrolled during 2009-2010

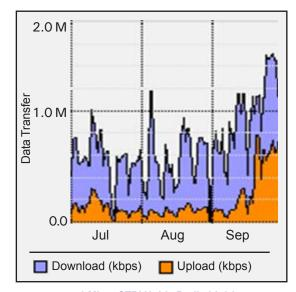


Internet Bandwidth Utilization

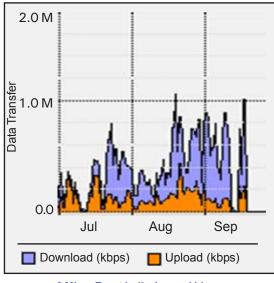
The following graphs show average Download Data Transfer during July-September 2009. In these graphs, the 2+2 Mbps radiolink is from STPI Noida, and the 2 Mbps leased line & 2 Mbps radiolink are from ERNET India.



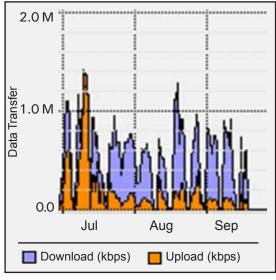
2 Mbps STPI Noida Radio Link1



2 Mbps STPI Noida Radio Link2

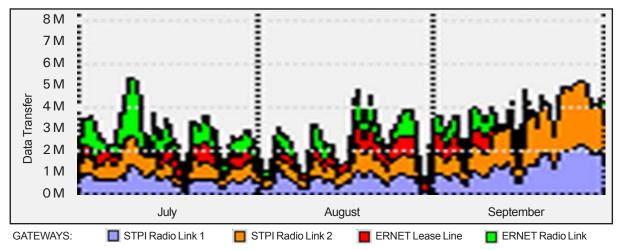


2 Mbps Ernet India Leased Line



2 Mbps Ernet India Radio link

The below Composite Graphs show Average Download Data Transfer 8 Mbps from four Gateways





Editor Prof. Zahid Husain Khan

(Email: dir.cit@jmi.ac.in)

Associate Editor Azizullah Khan (Email: aziz.cit@jmi.ac.in)

Contributors to this Issue

Dr. S. Kazim Naqvi

Sr. System Analyst

Azizullah Khan

System Analyst

Muzaffar Azim

System Analyst

Mohd. Wasiful Hasan

Database Administrator

Mohd. Nurul Islam

Computer Operator

Mohammad Hamid

Technical Assistant

Photography Nasir Ali Khan Please send your

Comments/Feedback

to

The Editor "CIT Updates"

FTK-Centre for Information Technology Jamia Millia Islamia New Delhi-110025

dir.cit@jmi.ac.in

For Online Feedback please click here

http://jmi.ac.in/feedback/citupdates7_feedback.php